The Corkscrew Moths (Lepidoptera, Geometroidea, Sematuridae) of Trinidad and Tobago

Matthew J. W. Cock

CABI, Bakeham Lane, Egham, Surrey TW20 9TY, UK (m.cock@cabi.org)

Abstract: Two similar, sexually dimorphic species of Sematuridae are found in Trinidad: *Mania lunus* (Linnaeus) and *M. empedocles* (Cramer). Only the former is recorded from Tobago. Male and female adults and the male genitalia of both species are illustrated and diagnostic features are provided. Information on their occurrence in Trinidad and Tobago is summarised. The applicability of the diagnostic features beyond Trinidad is considered, and as a result, *Lars empedoclaria* Hübner, the type species of *Mania* Hübner, 1821, is reinstated as a junior subjective synonym of *M. lunus*, **revised status**.

Key words: identification, Mania lunus, Mania empedocles, Mania empedoclaria, Sematura, Nothus

INTRODUCTION

Sematuridae is amongst the smallest families of moths, comprising six genera and 40 species (van Nieukerken *et al.*, 2011). In the past, Sematuridae has been treated as part of the Uraniidae, as a family in the Uranioidea, and a family of the Geometroidea. With the support of DNA-based phylogenies, the situation has become clearer, and Sematuridae is now accepted as a family in the superfamily Geometroidea (Minet & Scoble, 1999; Sihvonen *et al.*, 2011; Heikkilä *et al.*, 2015).

Sematuridae is entirely Neotropical in distribution, apart from one South African species placed in a separate subfamily (Minet & Scoble, 1999). It is based on the genus name *Sematura* Dalman, 1825, which has been widely used in the limited literature on this family since the middle of the 19th century, but is now accepted as a synonym of *Mania* Hübner, 1821 (ICZN, 2015). Hampson (1918) recognised four genera of Sematuridae, of which only one, *Mania*, occurs in Trinidad and Tobago as two very similar species (Kaye & Lamont, 1927; Cock, 2003). Because they are attracted to light, are of large size and have striking twisted tails, they are amongst the moths

most frequently noticed by naturalists and the public. As the two species are difficult to distinguish, I set out how to separate them and summarise what is known about them in Trinidad and Tobago.

In preparing this account, I examined the following collections:

NHMUK The Natural History Museum, London, UK

OMNH Hope Entomological Collections, Oxford University Museum of Natural History, Oxford, UK

NMSE National Museum of Scotland, Edinburgh, UK

UWIZM University of the West Indies Zoological Museum, Trinidad and Tobago, including the collections of the Imperial College of Tropical Agriculture and CABI, Trinidad and Tobago

MJWC Private collection of Matthew J.W. Cock, UK

TAXONOMY AND IDENTIFICATION

Mania Hübner, 1821

Early workers incorrectly considered *Mania* to be a junior homonym of *Mania* Treitschke, 1825, and so the name dropped out of use (Cock & Lamas, 2011). For the last 100




Fig. 1. Adult females of *Mania* spp. A, *M. lunus*, Mon Desir, South Oropouche, 12 Dec 2009, Tarran P. Maharaj. B, *M. empedocles*, Penal, 11 Mar 2013, Kris Sookdeo.

years, this genus has been known almost exclusively as either *Nothus* Billberg, 1820 or *Sematura* Dalman, 1825. *Nothus* is an unavailable homonym of *Nothus* Olivier, 1811 (Coleoptera) and should not be used. An application was made to the International Commission on Zoological Nomenclature (ICZN) to give *Sematura* precedence over *Mania* in order to stabilise the nomenclature on recent usage (Cock & Lamas, 2011), but it was turned down (ICZN, 2015), and so the older genus name *Mania* must now take precedence.

Mania species are distinctive due to the broad, spatulate tails. In life (Fig. 1) the basal half of the tail is rotated through 180°, giving rise to the common name of Corkscrew. In pinned specimens, this spiral may be untwisted and flattened out to make the tail lie flat during the spreading process.

Hampson (1918) recognised four species: *M. lunus* (Linnaeus), *M. empedocles* (Cramer), *M. diana* (Guenée) and *M. aegisthus* (Fabricius). The first two co-occur from Mexico to Amazonia, *M. diana* is restricted to southern Brazil, and *M. aegisthus* to the Greater Antilles. In his treatment in Seitz' *Macrolepidoptera of the World*, Gaede (1930) basically followed Hampson's arrangement, but struggled to separate *M. lunus* and *M. empedocles*, especially the females, and only illustrated *M. lunus*. In his treatment of this genus on Barro Colorado Island, Panama, Forbes (1942) treated *M. lunus* and *M. empedocles*

as one species, found from the Amazon rainforest northwards. Almost certainly the early publications in the 19th century did not differentiate the two species, but described and referred to the male and female as separate species. However, when examined in series, the differences between males of the two species are clear, although less so for the females.

The diagnostic features of the male dorsal sides are indicated in Fig. 2, based on material from Trinidad: A, M. empedocles has a distinct white postdiscal line on the forewing and hindwing, but this is more or less undifferentiated in M. lunus; **B**, the submarginal line of the forewing is usually rather straight in M. lunus and sinuous in M. empedocles; C, the postdiscal lines beyond postdiscal line A are more contrasting at the forewing tornus and on the hindwing distal costa in M. lunus; D (and inset), the innermost of the white submarginal lines of spaces Sc+R₁-Rs and Rs-M₁ of the hindwing (see Rajaei et al. (2015, Figure 7.32) for the venation of M. lunus) is stronger and forms a more or less straight, continuous line across the two spaces in M. lunus, whereas they are weaker and out of alignment at vein Rs in M. empedocles; and E, the red submarginal suffusion extends across the hindwing in M. lunus but is restricted to the tornal area in M. empedocles. As noted above, when material is examined in series (Fig. 3), the differences are easy to appreciate.

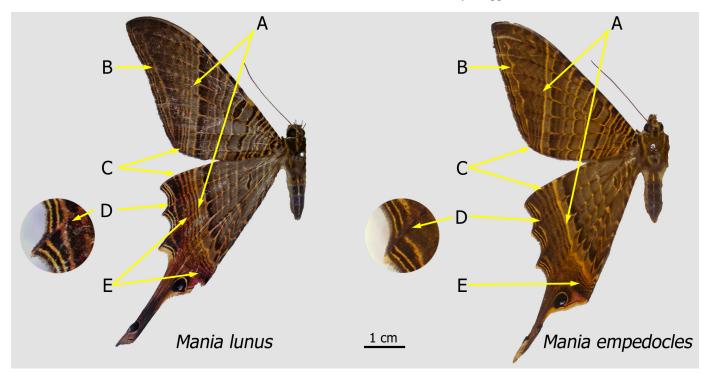


Fig. 2. Diagnostic features to distinguish males of *Mania lunus* (Inniss Field, mercury vapour light, 17.v.1999, M.J.W. Cock [MJWC]) and *M. empedocles* (Morne Bleu Textel Installation, at light, Nov 1978, M. Dookie [MJWC]) as explained in the text.

The male genitalia of the two species are similar (Fig. 4), but the row of peg-like structures on the inside face of the valves of *M. empedocles* are even in size and regularly spaced, whereas those of *M. lunus* are irregular and unevenly spaced. The genitalia of two examined specimens of *M. lunus* were almost identical with regard to this character, but only one dissection of *M. empedocles* was made (all that were available to me), so the implications of individual variation have not been

further evaluated.

The females are more challenging to separate (Fig. 5) as both have a strong white postdiscal line on each wing, although that of *M. empedocles* is generally broader. Characters B-E shown for the males (Fig. 2) can be used, and of these, D (the white submarginal lines of spaces Sc+R₁-Rs and Rs-M₁ of the hindwing) and E (the extent of the red submarginal suffusion across the hindwing) seem the most useful.




Fig. 3. Males of *Mania lunus*: A, B, Palmiste, iv.1930, iv.1930, [N. Lamont] [NMSE]; and *M. empedocles*: C, Caparo, Nov 1904 [NHMUK]; D, Trinidad, 17.vi.1904, W.J. Kaye [NHMUK].




Fig. 4. Male genitalia of *Mania* spp. **A–D**, *M. empedocles*: **A**, lateral view, **B**, ventral view, **C**, dorsal view, **4**, with valves spread. **E**, *M. lunus* with valves spread. Figures to scale; the specimens are those shown in Fig. 2.

Mania lunus (Linnaeus, 1758)

Mania (Saematura [sic]) actaeon (C. Felder and R. Felder): Kaye (1901)

Sematura lunus (Linnaeus): Hampson (1918), Kaye & Lamont (1927), Cock (2003)

Kaye & Lamont (1927) refer to this species as 'The Corkscrew' and considered it to be common and widely distributed. I have also found it to be widespread, but based on observations and records since the late 1970s consider it occasional rather than common. Both *M. lunus* and *M. empedocles* occur in forested areas, but *M. lunus* seems to be the more common of the two in suburban areas. There is a specimen from Tobago in the Admiral Bourke collection (OMNH), which is the only record of a *Mania* species from that island.

Dyer *et al.* (2016) reared this species in Ecuador, and show an image of the caterpillar, which they report to feed on the reproductive parts of *Pentaclethra macroloba* (Fabaceae) and *Syzygium longifolium* (Myrtaceae).

Specimens/photos examined. Trinidad 31 records, Tobago 1 record. Localities: Arena Forest Reserve; Arima Valley, Asa




Fig. 5. Females of *Mania lunus*: A, Curepe, MVL, 8.x.1978 (M.J.W. Cock) [UWIZM CABI.4255]; B, St. Augustine (D.J. Stradling) [UWIZM 2014.9.447]; and *M. empedocles*: C, Trinidad, iv-v.1902 (E. Bourke) [OMNH]; D, Curepe, MVL, 18.ix.1978 (M.J.W. Cock) [UWIZM CABI.4256].

Wright Centre; Arima Valley, Simla; Curepe; Hollis Reservoir; Inniss Field; Manzanilla; Palmiste; track to Paria Bay; Port of Spain; St. Augustine; Tobago. Months: Jan (1), Feb (2), Mar (6), Apr (2), May (2), Aug (1), Sep (3), Oct (3). Museums/collections: MJWC (4), NHMUK (4), OMNH (6), NMSE (5), UWIZM (14).

Mania empedocles (Cramer, 1779)

Mania (Saematura [sic]) empedoclaria Hübner: Kaye (1901) Sematura empedocles (Cramer): Hampson (1918), Kaye & Lamont (1927)

Kaye (1901) lists *M. empedoclaria* Hübner in his provisional list of Trinidad moths, based on a specimen which I

have not located from Maraval Valley (C.W. Ellacombe). Kaye & Lamont (1927) list specimens of this provenance under both *M. lunus* and *M. empedocles. Mania empedoclaria* has been treated as a synonym of *M. lunus* (Hampson 1918) and of *M. empedocles* (Fletcher 1979), but because Kaye (1901) treats *M. lunus* separately (as *M. actaeon*), it seems likely that he was referring to *M. empedocles*.

Kaye & Lamont (1927) refer to this species as 'The Scarce Corkscrew' and list four records. I have ten records, and consider it widespread, mostly in forested areas, and uncommon. It is not recorded from Tobago. I have found no information on the early stages.

Specimens/photos examined. Trinidad 10 records. Localities: Balandra; Caparo; Curepe; Morne Bleu, Textel

Installation; Port of Spain; Palmiste; Penal. Months: Feb (1), Mar (1), Apr-May (1), Jun (1), Aug (1), Sep (1), Oct (1), Nov (2). Museums/collections: MJWC (1), NHMUK (4), OMNH (1), NMSE (1), UWIZM (2).

DISCUSSION

Diagnostic features have been found to separate adults of *M. lunus* and *M. empedocles* based on material from Trinidad. Subsequent examination of the NHMUK collection originally curated by G. F. Hampson showed that these criteria could be applied to almost all specimens of the two species from Central America to the Amazon. No attempt was made to investigate the status of *M. diana*, or whether other currently unrecognised species might be present.

These diagnostic features can now be checked against selected available species names for the genus, particularly where based on female specimens. Linnaeus' (1758) description of M. lunus is not adequate to distinguish the species, but Clerck's ([1764], pl. 52) illustration of Linnaeus' specimen shows it to be a male M. lunus as treated here. Cramer's (1779, pl. 199A, 199B) illustration of M. empedocles is a female of that species, as treated here. Lars empedoclaria Hübner, [1819] was named and well illustrated in Hübner ([1806]-[1826], vol. 1, plate 201); the illustration shows a female M. lunus. Hübner (1821) established the genus Mania based on L. empedoclaria. Fletcher (1979) confirmed this, but incorrectly considered L. empedoclaria to be a junior subjective synonym of M. empedocles, de facto reinstating M. empedocles as a valid species, reversing the treatment of Forbes (1942). In view of the diagnostic features established here, Lars empedoclaria Hübner, [1819], the type species of the genus *Mania*, is reinstated as a junior subjective synonym of M. lunus (Linnaeus, 1758), revised status.

ACKNOWLEDGEMENTS

I thank the following for facilitating access to the collections in their care: Martin Honey and John Chainey (NHMUK), George McGavin, James Hogan (OMNH), Keith Bland (NMSE), Mike Rutherford and Pauline Geerah (UWIZM). Fig. 3 includes two specimens from NHMUK and two from RMSE, and Fig. 5 shows three specimens from UWIZM photographed by Pauline Geerah and one from OMNH. I also thank Tarran P. Maharaj and Kris Sookdeo of Trinidad, who shared their images and allowed me to use those shown in Fig. 1, and reviewers, Gerardo Lamas, Museo de Historia Natural, Perú, and Ryan St. Laurent, McGuire Centre for Lepidoptera and Biodiversity, Florida, for helpful comments and corrections.

LITERATURE CITED

- Clerck, C. [1764]. Icones insectorum rariorum. Sect. secunda cum nominibus trivialibus logisque e nob. equ. Linnæi systemate naturali adjectis. Vol. 2. Holmiæ [=Stockholm]. [8] + [3] pp., pl. 17–55.
- Cock, M. J. W. 2003. On the number of species of moths (Lepidoptera) in Trinidad and Tobago. Living World, Journal of the Trinidad and Tobago Field Naturalists' Club 2003: 49-58.
- Cock, M. J. W., Lamas, G. 2011. Sematura Dalman, 1825 (Insecta, Lepidoptera,

- Sematuridae): proposed precedence over *Mania* Hübner, 1821. [Case 3531]. *Bulletin of Zoological Nomenclature* 68(3): 184-189.
- Cramer, P. 1779-1780. De uitlandsche Kapellen voorkomende in de drie Waereld-Deelen Asia, Africa en America – Papillons exotiques des trois parties du monde l'Asie, l'Afrique et l'Amerique. Vol. 3. Amsterdam, J. van Schoonhoven. 176 pp., pl. 192–288.
- Dyer, L. A., Miller, J. S., Rab Green, S. B., Gentry, G. L., Greeney, H. F., Walla, T. W. 2016. Caterpillars and parasitoids of the Eastern Andes in Ecuador. Available at: http://www.caterpillars.org (Accessed 1 Aug 2016).
- Fletcher, D. S. 1979. *Volume 3. Geometroidea. In*: Nye, I. W. B. (Ed.), *The Generic Names of Moths of the World.* London, British Museum (Natural History). xx, 243 pp.
- Forbes, W. T. M. 1942. The Lepidoptera of Barro Colorado Island, Panama. No. 2. Bulletin of the Museum of Comparative Zoology 90: 263-406, pl. 9-16.
- Gaede, M. 1930. 13. Family: Uraniidae, pp. 829-837, pl. 138-139. In: Seitz, A. (Ed.), The Macrolepidoptera of the world; a systematic description of the hitherto known Macrolepidoptera, ed. in collaboration with well-known specialists. Volume 6: the American Bombyces. Stuttgart, Alfred Kernen.
- Hampson, G. F. 1918. Some small families of the Lepidoptera which are not included in the key to the families in the catalogue of Lepidoptera Phalaenae, a list of the families and subfamilies of the Lepidoptera with their types and a key to the families. *Novitates Zoologicae* 25: 366-394.
- Heikkilä, M., Mutanen, M., Wahlberg, N., Sihvonen, P., Kaila, L. 2015. Elusive ditrysian phylogeny: an account of combining systematized morphology with molecular data (Lepidoptera). BMC Evolutionary Biology 15: 1-27.
- **Hübner, J.** [1806]-[1826]. Sammlung exotischer Schmetterlinge. Augsburg, the author. [8] pp., 213 pl.
- **Hübner, J.** 1821. Index exoticorum lepidopterorum, in foliis 244 a Jacobo Hübner hactenus effigiatorum; adjectis denominationibus emendatis, tam communioribus quam exactioribus. Augsburg, the author. 7 pp.
- ICZN (International Commission on Zoological Nomenclature) 2015.
 Opinion 2352 (Case 3531): Sematura Dalman, 1825 (Insecta, Lepidoptera, Sematuridae): precedence over Mania Hübner, 1821 not given. Bulletin of Zoological Nomenclature 72: 86-87.
- Kaye, W. J. 1901. A preliminary catalogue of the Lepidoptera Heterocera of Trinidad. Transactions of the Entomological Society of London 1901: 115-160, pl. 5-6.
- Kaye, W. J., Lamont, N. 1927. A catalogue of the Trinidad Lepidoptera Heterocera (moths). Memoirs of the Department of Agriculture, Trinidad and Tobago 3: 144 pp.
- Linnaeus, C. 1758. Systema naturæ per regna tria naturæ, secundum classes, ordines, genera, species, cum characteribus, differentiis, synonymis, locis. Tomus I. Editio decima, reformata. Holmiæ [=Stokholm], Salvius. 824 pp.
- Minet, J., Scoble, M. J. 1999. 17. The Drepanoid / Geometroid assemblage, pp. 301-320. In: Kristensen, N. P. (Ed.), Lepidoptera, butterflies and moths. Vol. 1. Evolution, systematics and biogeography. Handbuch der Zoologie/Handbook of Zoology, Band/Volume 4 Arthropoda: Insecta, Teilband/Part 35. New York, Walter de Gruyter Inc.
- Nieukerken, E. J. van, Kaila, L., Kitching, I. J., Kristensen, N. P., Lees, D.C., Minet, J., Mitter, C., Mutanen, M., Regier, J. C., Simonsen, T. J., Wahlberg, N., Yen, S.-H., Zahiri, R., Adamski, D., Baixeras, J., Bartsch, D., Bengtsson, B. A., Brown, J. W., Bucheli, S. R., Davis, D. R., De Prins, J., De Prins, W., Epstein, M. E., Gentili-Poole, P., Gielis, C., Hättenschwiler, P., Hausmann, A., Holloway, J. D., Kallies, A., Karsholt, O., Kawahara, A. Y., Koster, S., Kozlov, M. V., Lafontaine, J. D., Lamas, G., Landry, J.-F., Lee, S., Nuss, M., Park, K.-T., Penz, C., Rota, J., Schintlmeister, A., Schmidt, B. C., Sohn, J.-C., Solis, M. A., Tarmann, G. M., Warren, A. D., Weller, S., Yakovlev, R. V., Zolotuhin, V. V., Zwick, A. 2011. Order Lepidoptera Linnaeus, 1758, pp. 212-221. *In:* Zhang, Z.-Q. (Ed.), Animal biodiversity: An outline of higher-level classification and survey of taxonomic richness. *Zootaxa* 3148: 1-237.
- Philcox, D. 1979. Euphorbiaceae. Flora of Trinidad and Tobago 2: 619-703.
- Rajaei, H., Greve, C., Letsch, H., Stüning, D., Wahlberg, N., Minet, J., Misof, B. 2015. Advances in Geometroidea phylogeny, with characterization of a new family based on *Pseudobiston pinratanai* (Lepidoptera, Glossata). *Zoologica Scripta* 44: 418-436.
- Sihvonen, P., Mutanen, M., Kaila, L., Brehm, G., Hausmann, A., Staude, H. S. 2011. Comprehensive molecular sampling yields a robust phylogeny for geometrid moths (Lepidoptera: Geometridae). PLoS ONE 6: e20356. 11 pp.