MECHANISM OF RESISTANCE TO MELOIDOGYNE INCOGNITA IN RESISTANT COTTON GENOTYPES

T. R. Faske¹* and J. L. Starr²

¹Department of Agribusiness, Agronomy, Horticulture, and Range Management, Tarleton State University, Stephenville, TX 76402 formally a Graduate Research Assistant Department of Microbiology and Plant Pathology, Texas A&M University, College Station, TX 77843 and ²Department of Microbiology and Plant Pathology, Texas A&M University, College Station, TX 77843. *Corresponding author: FASKE@tarleton.edu

ABSTRACT

Faske, T. R. and J. L. Starr. 2009. Mechanism of resistance to *Meloidogyne incognita* in resistant cotton genotypes. Nematropica 39:281-288.

Meloidogyne incognita is an economically important plant-parasitic nematode on cotton (Gossypium hirsutum) across the U.S. Cotton Belt. Few studies have characterized the mechanism of resistance in cotton based on the biology of M. incognita. Penetration, post-penetration development, and reproduction of *M. incognita* were determined on eight cotton genotypes. Resistant genotypes included Clevewilt, Wild Mexican Jack Jones (WMJJ), five primitive accessions; TX-1174, TX-1440, TX-2076, TX-2079, and TX-2107 and one susceptible control, cv. Deltapine (DP) 90. Root penetration by M. in*cognita* on developing radicles was similar among resistant genotypes and susceptible control. The mechanism of resistance for all resistant genotypes was based on delayed ($P \le 0.05$) maturity of M. incognita. This delayed maturity contributed to lower eggs per gram of root, egg masses per root system, and Pf/Pi values; however, eggs per egg mass were similar among all genotypes. Thus, resistance to M. incognita had a greater influence on nematode development than penetration or fecundity. The rate of delayed nematode development varied among resistant genotypes, thus suggesting diversity in resistant genes among these cotton genotypes. Further, these data confirm resistance in the primitive accessions from Mexico and suggest that they may be useful new sources of resistance to M. incognita. Key words: Cotton, Gossypium hirsutum, Meloidogyne incognita, penetration, post-penetration development, resistance, root-knot nematode.

RESUMEN

Faske, T. R. and J. L. Starr. 2009. Mecanismos de resistencia a *Meloidogyne incognita* en genotipos de algodón resistentes. Nematropica 39:281-288.

Meloidogyne incognita es un nematodo de importancia económica en algodón (*Gossypium hirsutum*) en todo el cinturón algodonero de los Estados Unidos. Pocos estudios han caracterizado los mecanismos de resistencia en algodón con base en la biología de *M. incognita*. Se determinó la penetración, desarrollo post-penetración y reproducción de *M. incognita* en ocho genotipos de algodón. Los genotipos resistentes incluyeron Clevewilt, Wild Mexican Jack Jones (WMJJ), y cinco accesiones primitivas (TX-1174, TX-1440, TX-2076, TX-2079, y TX-2107). También se incluyó el cultivar Deltapine (DP) 90 como control susceptible. La penetración de *M. incognita* en radículas en desarrollo fue similar entre los genotipos resistentes y el control susceptible. El mecanismo de resistencia para todos los genotipos resistentes estuvo basado en una retraso en la madurez de *M. incognita* ($P \le 0.05$). Este retraso en la madurez contribuyó a reducir el número de huevos por gramos de raíz, masas de huevos por sistema radical y los valores Pf/Pi. Sin embargo, el número de huevos por masa fue similar entre todos los genotipos. Por tanto, la resistencia a *M. incognita* tuvo una mayor influencia en el desarrollo del nematodo varió entre los genotipos resistentes, sugiriendo diversidad en los genes de resistencia entre estos genotipos de algodón. Adicionalmente, estos datos confirman la resistencia de las accesiones primitivas de

México y sugieren que estas accesiones pueden ser útiles como nuevas fuentes de resistencia a *M. incognita*.

Palabras clave: algodón, Gossypium hirsutum, Meloidogyne incognita, penetración, desarrollo post-penetración, resistencia, nematodo agallador.

INTRODUCTION

The root-knot nematode, *Meloidogyne incognita*, is the most widely distributed and economically important plant-parasitic nematode affecting U.S. cotton (*Gossypium hirsutum*) production (Koenning *et al.*, 2004; Thomas and Kirkpatrick, 2001). In 2004, root-knot nematodes accounted for yield losses of 547,728 bales or, approximately 2.2% of total U.S. cotton production (Blasingame, 2005).

Genetic resistance is an environmentally safe and economical method to manage root-knot nematodes on cotton. Though there is limited availability of resistance to M. incognita in cotton cultivars with high yield potential, valuable sources of resistance are available among Gossypium spp. germplasm lines (Robinson et al., 2001). Most studies of genetic resistance to M. incognita in cotton have focused on relatively few sources of resistance, mainly the Auburn and M-series sources of resistance (Shepherd et al., 1996; Shepherd, 1974), Clevewilt 6, and a few Acala-type cottons (Oakley, 1995; Ogallo et al., 1997). Numerous other sources of resistance to M. incognita in the cotton germplasm collection have been reported (Robinson and Percival, 1997; Shepherd, 1983) but have not been examined to further characterize that resistance.

Most studies of resistance in cotton have focused on inheritance (Bezawada *et al.*, 2003; McPherson *et al.*, 2004; Ynturi *et al.*, 2006; Zhang *et al.*, 2007; Zhou *et al.*, 1999), whereas a few studies have investigated resistance related to the biology of

M. incognita (Jenkins et al., 1995; McClure et al., 1974; Minton, 1962). Resistance to M. incognita was related to post-penetration factors within the root that delayed nematode development on Clevewilt 6 and Auburn 623 RNR sources of resistance (Jenkins et al., 1995; McClure et al., 1974; Minton, 1962). Auburn 623 RNR was derived from a transgressive segregation from a cross between Clevewilt 6 and Wild Mexican Jack Jones (Shepherd, 1974). Thus, previously evaluated M. incognita biology on cotton was on a few closely related sources of resistance. Characterization of *M. incognita* biology on other resistant genotypes would further our understanding of nematode resistance in cotton.

The cotton genotypes chosen for this study were five primitive accession originally collected from the Yucatan region of Mexico (Robinson and Percival, 1997). However, four of the five putatively resistant accessions supported lower reproduction of *M. incognita* only in one of the two tests conducted by Robinson and Percival (1997). Therefore, the objectives of this study were to confirm the resistance of each of these five cotton accessions and to characterize the mechanism of resistance in these putatively resistant cotton genotypes.

MATERIALS AND METHODS

Meloidogyne incognita was isolated from cotton (*G. hirsutum*) and maintained in the greenhouse on Solanum lycopersicum L. cv. 'Rutgers'. Second-stage juveniles (J2) were collected in a hatching chamber (Vrain, 1977) and only 24-hr-old J2 were used in this study.

The cotton genotypes selected for study included five primitive accessions from Mexico; TX-1174, TX-1440, TX-2076, TX-2079, and TX-2107. Cotton genotypes, Wild Mexican Jack Jones (WMJJ, TX-2516) and Clevewilt (SA-245) were the resistant controls and cv. Deltapine (DP) 90 was the susceptible control.

The mechanism of resistance to M. incognita was characterized based on root penetration, post-penetration development, and reproduction. Penetration was determined on developing cotton radicals. The root tip of seedlings with a radical length of 5-cm were inserted individually in a plastic cylinder (0.5 cm-diam × 5.5 cmlength) then covered with pasteurized sand (<710 µm diam). Approximately, 100 J2 in 100 µl of water were inoculated into the sand 1-cm below the root tip. Inoculated roots were incubated at 28°C for 2 d inside a moisture chamber. Nematodes were stained with acid fuchsin (Byrd *et al.*, 1983) to aid in visualizing J2 within the root tissue. Genotypes were replicated four times and the experiment repeated once.

A time course study was utilized to compare nematode post-penetration development among cotton genotypes. Germinated cotton seeds were planted into 85 cm3 celled planter flats containing pasteurized sand to peat (6:1 v/v) soil mix. Seedlings were inoculated at the first true leaf stage with approximately 1,000 J2/500 cm³ of soil, evenly distributed among three 2-cm deep cavities around the seedling. Cotton seedlings were incubated in a growth chamber at 30°C with 12 hr darkness in a 24 hr period. The root systems from these plants were harvested at 7, 14, and 21. d after inoculation (DAI) and washed free of soil. Nematodes in the roots were stained with acid fuchsin (Byrd et al., 1983) and were classified into four stages of development; vermiform J2, sausage shaped juveniles, female without eggs, and female with eggs. The experiment was arranged in a randomized complete block design (RCBD) and each genotype was replicated four times per harvest date.

Nematode reproduction and fecundity were assayed in a greenhouse trial. Germinated cotton seeds were planted into 656 cm³ Deepots (Stuewe and sons, Inc, Corvallis, OR) containing pasteurized sand to peat (6:1 v/v) soil mix. Seedlings were inoculated, as described above, at the first true leaf stage with $1,000 \text{ J}2/500 \text{ cm}^3$ of soil. The root systems from these plants were harvested at 42 and 56 DAI and washed free of soil. The experiment was arranged in a RCBD and each genotype was replicated four times per harvest date. Egg masses were stained with phyloxine B (Daykin and Hussey, 1985) and eggs were extracted from root systems with NaOCl (Hussey and Barker, 1973). Final population (Pf) values were eggs extracted per root system. Reproduction and fecundity were determined by counting eggs per root system, egg masses per root system, and eggs per gram of root, then calculating eggs per egg mass and Pf/Pi values.

Data from the nematode penetration and reproduction assays were subject to Analysis of Variance and mean separations by Tukey's Honestly Significant Difference (HSD), whereas data from nematode development assay were subject to Chi Square Analysis using SPSS 16.0 (SPSS Inc., Chicago, Ill). Data from nematode reproduction trials were transformed ($\ln + 1$) and non-transformed data are presented in graphs.

RESULTS

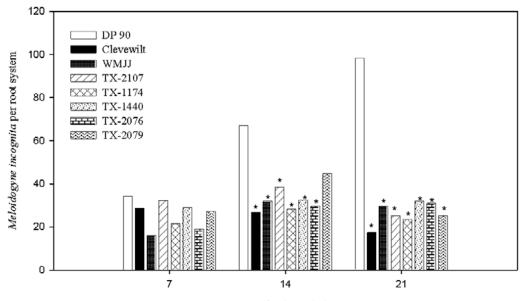
Root penetration by *M. incognita* at 2 DAI was similar among susceptible and

resistant genotypes with a mean of 10.7 J2 in seedling radicals. Further, the total number of nematodes in developing root systems at 7 DAI from the time course study was similar among genotypes (Fig. 1). The number of nematodes per root system in DP 90 increased ($P \le 0.05$) from 34 to 98 individuals from 7 to 21 DAI, respectively, whereas numbers in resistant genotypes, averaged 24 to 26 individuals from 7 to 21 DAI, respectively. Total M. incognita per root system at 14 DAI was lower ($P \le 0.05$) in all resistant genotypes (except TX-2079) than in DP 90 (Fig. 1). The number of nematodes per root system in TX-2079 decreased ($P \le 0.05$) from 14 to 21 DAI, whereas no change was observed in other resistant genotypes. Total M. incognita per root system at 21 DAI was lower ($P \leq$ 0.05) in all resistant genotypes than DP 90 (Fig. 1). No difference in total M.

incognita per root system at 21 DAI was observed among resistant genotypes.

Development of M. incognita at all sample dates was delayed ($P \le 0.05$) in resistant genotypes relative to nematode development in DP 90 (Fig. 2). The proportion of the population present as females at 7 DAI and egg-laying females at 14 and 21 DAI was lower ($P \le 0.05$) on all resistant genotypes than on DP 90. Female M. incognita without eggs on DP 90 comprised 0.23, and females with eggs comprised 0.19 and 0.82 of total M. incognita per root system at 7, 14, and 21 DAI, respectively. The proportion of females with or without eggs at each sample date was similar among resistant genotypes (Fig. 2).

The rate of delayed development of *M. incognita* at all sample dates in Clevewilt differed ($P \le 0.05$) from WMJJ, TX-1440, TX-2076, and TX-2079 whereas WMJJ differed



Days after inoculation

Fig. 1. Root penetration by *Meloidogyne incognita* on eight cotton genotypes at different days after inoculation. Initial population density of *M. incognita* was 1,000 J2/500 cm³ soil. Bars with an asterisk (*) within specified days are significantly different from the susceptible control (DP 90) according to Tukey's HSD $\alpha = 0.05$.

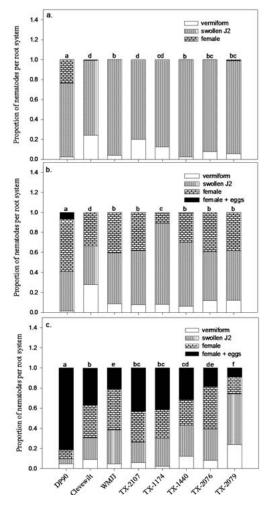


Fig. 2. Post-penetration developmental stages of *Meloidogyne incognita* on eight cotton genotypes at (a.) 7, (b.) 14, and (c.) 21 days after inoculation. Initial population density was 1,000 J2/500 cm³ soil. The susceptible control was DP 90. Different letters over bars indicate significant difference at $P \le 0.05$ according to chi-square analysis applied in pairs of genotypes.

 $(P \le 0.05)$ from TX-1174 (Fig. 2). Alternately, the rate of delayed nematode development at all sample dates was similar between TX-2076 and WMJJ and between TX-2076 and TX-1440. In addition to the delayed nematode development at 7 DAI, an augmented delay ($P \le 0.05$) was

observed in Clevewilt and TX-1174 at 14 DAI and in TX-2079 at 21 DAI relative to nematode development in other resistant genotypes (Fig. 2).

Reproduction by M. incognita on cotton root systems was similar between sample dates, so these data were combined. Fewer $(P \le 0.05)$ eggs per gram of root were observed on TX-1174, TX-2076, and TX-2079 than on DP 90 (Fig. 3). All resistant genotypes except Clevewilt and WMJJ had fewer ($P \le 0.05$) egg masses per root system and lower ($P \le 0.05$) Pf/Pi values than DP 90. Cotton genotypes TX-1174, TX-2076, and TX-2079 had fewer ($P \le 0.05$) egg masses per root system than Clevewilt or WMII. No difference was observed for eggs per egg mass among genotypes with an average of 720 for all genotypes. Only, TX-1174 had fewer ($P \le 0.05$) egg masses per root system, eggs per gram of root, and lower ($P \le 0.05$) Pf/Pi value than Clevewilt or WMJJ.

DISCUSSION

These data herein confirms the resistance to *M. incognita* in the five primitive cotton accessions from the Yucatan region of Mexico as originally reported by Robinson and Percival (1997). Further these data suggest that the resistance of TX-1440, TX-2076, and TX-2107 is similar in magnitude to that of Clevewilt and WMJJ but that the resistance of TX-1174 and TX-2079 is of greater magnitude than that of Clevewilt or WMJJ.

Resistance did not inhibit initial root penetration by *M. incognita* in resistant genotypes. No preexisting defense structure that impedes *M. incognita* penetration has been reported on cotton (Creech *et al.*, 1995; Jenkins *et al.*, 1995; McClure *et al.*, 1974). However, the number of *M. incognita* per root system in resistant genotypes remained unchanged with increasing DAI,

20 0 100 80 60 Pf/Pi 40 20 0 W. W. W. 14-2101 TXIII TX-2019 Drop Fig. 3. Reproduction of Meloidogyne incognita on eight cotton genotypes measured as eggs per g roots, eggs per egg mass, and Pf/Pi. Initial population density was 1,000 J2/500 cm³ soil. Final population (Pf) values were eggs extracted per root system. The susceptible control was DP 90. Different letters over bars indicate signifi-

but increased in the susceptible control. These observations suggest that J2 may have penetrated the root system of resistant genotypes, failed to establish a feeding site, and regressed back into the soil. Increased emigration of *Meloidogyne* spp. from resistant host genotypes has been

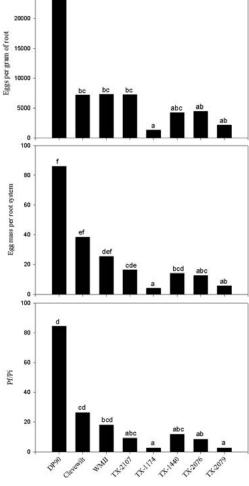
cant difference according to Tukey's HSD at $\alpha = 0.05$.

reported previously (Bendezu and Starr, 2003; Pedrosa et al., 1996).

A critical stage of nematode development occurred at 7 DAI after which M. incognita maturity was delayed in all resistant genotypes. This delayed maturity of M. incognita contributed to fewer females with eggs and lower levels of total reproduction; however, eggs per egg mass were similar among all genotypes. Thus, resistance that delayed nematode development in resistant genotypes had little influence on fecundity of individual nematodes that reached maturity. Delayed development of *M. incognita* has been reported on Clevewilt 6-3-5, M 78, and M 315, resistant cotton genotypes (Creech et al., 1995; Jenkins et al., 1995; McClure et al., 1974). In addition to the delayed nematode development at 7 DAI, an augmented delay was observed in TX-1174 at 14 DAI and TX-2079 at 21 DAI. Thus, these two highly resistant accessions may possess an additional gene(s) for resistance to *M. incognita*. Similarly, resistance in M 315 that delayed nematode development at 8 and 24 DAI was later reported as a two-gene model for resistance to M. incognita (McPherson et al., 2004).

Though the mechanism of resistance was similar in resistant genotypes, the rate of delayed development of M. incognita differed among these genotypes. Thus, suggesting diversity in resistant genes among these cotton genotypes. The rate of delayed nematode development in Clevewilt differed from three resistant accessions whereas WMJJ differed from one accession. Wild Mexican Jack Jones and the five primitive cotton accessions were collected from Mexico (Robinson, 1999; Robinson and Percival, 1997) and thus, may have developed from a similar gene pool that expresses similar resistance.

This study provides information on the mechanism of resistance, which was related to the failed ability of J2 to establish a feed-



25000

ing site and delayed maturity of *M. incognita* in seven resistant cotton genotypes. These observations further our understanding of penetration and post-penetration development of *M. incognita* in susceptible and several resistant cotton genotypes.

LITERATURE CITED

- Bendezu, I. F., and J. L. Starr. 2003. Mechanism of resistance to *Meloidogyne arenaria* in the peanut cultivar COAN. Journal of Nematology 35:115-118.
- Bezawada, C., S. Saha, J. N. Jenkins, R. G. Creech, and J. C. McCarty. 2003. SSR markers(s) associated with root-knot nematode resistant gene(s) in cotton. Journal of Cotton Science 7:179-184.
- Blasingame, D. 2005. 2004 Cotton Disease Loss Estimate. Pp. 155-157 *in* Proceedings Beltwide Cotton Conferences, National Cotton Council of America. Memphis, TN.
- Byrd, D. W. Jr., T. Kirkpatrick, and K. R. Barker. 1983. An improved technique for clearing and staining tissues for detection of nematodes. Journal of Nematology 15:142-143.
- Creech, R. G., J. N. Jenkins, B. Tang, G. W. Lawrence, and J. C. McCarty. 1995. Cotton resistance to root-knot nematode: I. Penetration and reproduction. Crop Science 35:365-368.
- Daykin, M. E., and R. S. Hussey. 1985. Staining and histopathological techniques in nematology. Pp. 39-48 in K. R. Barker, C. C. Carter and J. N. Sasser, Eds. An advanced treatise on Meloidogyne, vol. 2. Raleigh, NC: North Carolina State University Graphics.
- Hussey, R. S., and K. R. Barker. 1973. A comparison of methods of collecting inocula of *Meloidogyne* spp., including a new technique. Plant Disease Reporter 59:1025-1028.
- Jenkins, J. N., R. G. Creech, B. Tang, G. W. Lawrence, and J. C. McCarty. 1995. Cotton resistance to root-knot nematode: II. Post-penetration development. Crop Science 35:369-373.
- Koenning, S. R., J. A. Wrather, T. L. Kirkpatrick, N. R. Walker, J. L. Starr, and J. D. Mueller. 2004. Plantparasitic nematodes attacking cotton in the United States: Old and emerging production challenges. Plant Disease 88:100-113.
- McClure, M. A., K. C. Ellis, and E. L. Nigh. 1974. Postinfection development and histopathology of *Meloidogyne incognita* in resistant cotton. Journal of Nematology 6:21-26.

- McPherson, M. G., J. N. Jenkins, C. E. Watson, and J. C. McCarty. 2004. Inheritance of root-knot nematode resistance in M-315 RNR and M78-RNR cotton. Journal of Cotton Science 8:154-161.
- Minton, N. A. 1962. Factors influencing resistance of cotton to root-knot nematodes (*Meloidogyne* spp.). Phytopathology 52:272-79.
- Oakley, S. R. 1995. Acala C-225: a new nematode resistant Acala variety for California's San Joaquine Valley. Pp. 39 *in* Proceedings Belwtwide Cotton Production Conferences, National Cotton Council of America. Memphis, TN.
- Ogallo, J. L., P. B. Goodell, J. W. Eckert, and P. A. Roberts. 1997. Evaluation of NemX, a new cotton cultivar with high resistance to *Meloidogyne incognita*. Journal of Nematology 29:531-537.
- Pedrosa, M. R., R. S. Hussey, and H. R. Boerma. 1996. Cellular responses of resistant and susceptible soybean genotypes infected with *Meloidogyne* arenaria races 1 and 2. Journal of Nematology 28:225-232.
- Robinson, A. F. 1999. Cotton nematodes. Pp. 595-616 in C. W. Smith and J. T. Cothren, Eds. Cotton, origin, history, technology and production. New York: John Wiley and Sons.
- Robinson, A. F., and A. E. Percival. 1997. Resistance to Meloidogyne incognita race 3 and Rotylenchulus reniformis in wild accession of Gossypium hirsutum and G. barbadense from Mexico. Journal of Nematology 29:746-755.
- Robinson, A. F., D. T. Bowman, C. G. Cook, J. N. Jenkins, J. E. Jones, L. O. May, S. R. Oakley, S. R. Oliver, P. A. Roberts, M Robinson, C. W. Smith, J. L. Starr, and J. McD. Stewart. 2001. Nematode resistance. Pp. 68-79 *in* T. L. Kirkpatrick and C. S. Rothrock, Eds. Compendium of Cotton Diseases. St. Paul, MN: APS Press.
- Shepherd, R. L, J. C. McCarty, J. N. Jenkins, and W. L. Parrott. 1996. Registration of nine cotton germplasm lines resistant to root-knot nematode. Crop Science 36:820.
- Shepherd, R. L. 1974. Registration of Auburn 623 RNR cotton germplasm. Crop Science 14:911.
- Shepherd, R. L. 1983. New sources of resistance to root-knot nematodes among primitive cottons. Crop Science 23:999-1002.
- Thomas, S. H., and T. L. Kirkpatrick. 2001. Root-knot nematodes. Pp. 40-42 in T. L. Kirkpatrick and C. S. Rothrock, Eds. Compendium of Cotton Diseases, 2nd ed. St. Paul, MN: APS Press.
- Vrain, T. C. 1977. A technique for collection of *Meloid-ogyne* larvae and a comparison of eggs and larvae as inocula. Journal of Nematology 9:249-251.
- Ynturi, P., J. N. Jenkins, J. C. McCarty Jr., O. A. Gutierrez, and S. Saha. 2006. Association of root-knot

nematode resistance genes with simple sequence repeat markers on two chromosomes in cotton. Crop Science 46:2670-2674.

Zhang, J. F., C. Waddell, C. Sengupta-Gopalan, C. Potenza, and R. G. Cantrell. 2007. Diallel analysis of root-knot nematode resistance based on galling

Received:

Recibido:

28/IXI/2009

index in upland cotton. Plant Breeding 126:164-168.

Zhou, E., J. L. Starr, and C. W. Smith. 1999. Inheritance of resistance to *Meloidogyne incognita* in the cotton cultivar Acala NemX. Journal of Nematology 31:584-585 (Abstr.).

Accepted for publication:

Aceptado para publicacion:

260/XXI/2009