Optimization of a Host Diet for *in vivo* Production of Entomopathogenic Nematodes

DAVID SHAPIRO-ILAN,¹ M. GUADALUPE ROJAS,² JUAN A. MORALES-RAMOS,² W. LOUIS TEDDERS³

Abstract: To facilitate improved in vivo culture of entomopathogenic nematodes, production of both insect hosts and nematodes should be optimized for maximum fitness, quality, and cost efficiency. In previous studies, we developed an improved diet for Tenebrio molitor, a host that is used for in vivo nematode production, and we demonstrated that single insect diet components (e.g., lipids and proteins) can have a positive or negative impact on entomopathogenic nematode fitness and quality. In this study, we tested components of our improved T. molitor diet (lipids, cholesterol, and a salt [MnSO₄]) alone and in combination for effects on host susceptibility and reproductive capacity of Heterorhabditis indica and Steinernema carpocapsae. Our results indicated that moderate levels of lipids (10%) increased host susceptibility to S. carpocapsae but did not affect H. indica, whereas cholesterol and MnSO4 increased host susceptibility to H. indica but not S. carpocapsae. The combined T. molitor diet (improved for increased insect growth) increased host susceptibility to S. carpocapsae and had a neutral effect on H. indica; interactions among single diet ingredients were observed. No effects of insect host diet were detected on the reproductive capacity of either nematode species in T. molitor. Subsequently, progeny infective juveniles, derived from nematodes grown in T. molitor that were fed diets with varying nutritive components were tested for virulence to and reproduction capacity in the target pest Diaprepes abbreviatus. The progeny nematodes produced from differing T. molitor diet treatments did not differ in virulence except H. indica derived from a diet that lacked cholesterol or $MnSO_4$ (but contained lipids) did not cause significant D. abbreviatus suppression relative to the water control. We conclude that the improved insect host diet is compatible with production of H. indica and S. carpocapsae, and increases host susceptibility in S. carpocapsae. Furthermore, in a general sense, our results indicate host diets can be optimized for improved in vivo entomopathogenic nematode production efficiency. This is the first report of an insect diet that was optimized for both host and entomopathogenic nematode production. Additionally, our study indicates that host diet may impact broader aspects of entomopathogenic nematode ecology and pest control efficacy.

Key words: entomopathogenic nematode, Heterorhabditis, host diet, in vivo, mass production, Steinernema.

Entomopathogenic nematodes (genera Steinernema and Heterorhabditis) are biological control agents that are used to control a variety of economically important insect pests (Shapiro-Ilan et al., 2002b; Grewal et al., 2005). These nematodes have a mutualistic relationship with a bacterium (Xenorhabdus spp. and Photorhabdus spp. for steinernematids and heterorhabditids, respectively) (Poinar, 1990). Infective juveniles (IJ), the only free-living stage, enter hosts through natural openings (mouth, anus and spiracles) or, in some cases, through the cuticle. After entering the host's hemocoel, nematodes release their bacterial symbionts, which are primarily responsible for killing the host within 24-48 hours, defending against secondary invaders and providing the nematodes with nutrition (Dowds and Peters, 2002). The nematodes molt and complete up to three generations within the host, after which IJ exit the cadaver to find new hosts (Kaya and Gaugler, 1993).

Entomopathogenic nematodes are cultured *in vivo* or in vitro for large-scale commercial production as well as for laboratory experimentation or field testing (Shapiro-Ilan and Gaugler, 2002; Ehlers and Shapiro-Ilan, 2005). *In vitro* production is accomplished in solid or liquid media, whereas *in vivo* production involves mass inoculation (and harvest from) various

insect hosts, primarily the greater wax moth Galleria mellonella (L.) or the yellow mealworm, Tenebrio molitor L. (Shapiro-Ilan and Gaugler, 2002; Shapiro-Ilan et al., 2002a). One of the components that contributes to successful in vitro production is the quality of artificial media (Shapiro-Ilan and Gaugler, 2002; Ehlers and Shapiro-Ilan, 2005), and therefore considerable research has been directed toward nutrient optimization (Han et al., 1992; Yang et al., 1997; Yoo et al., 2000; Abu Hatab and Gaugler, 2001; Gil et al., 2002). Similarly, the efficiency of in vivo culture production also relies on the quality of media, i.e., insect hosts. For example, in production operations that produce their own insect hosts for nematode culturing, a host diet that is improved for insect production translates into improved efficiency in the overall process (Morales et al., 2011). Additionally, in a tri-trophic interaction, the nutritional quality of insect host's diet can also impact the quality and fitness of entomopathogenic nematodes that are reared on those insects (Shapiro-Ilan et al., 2008).

Our overall goal is to comprehensively optimize all steps of *in vivo* production from insect culture to nematode packaging; in this study we focus on optimization of insect media and its impact on nematode production. In a separate study we developed an improved diet for *T. molitor* (Morales et al., 2011; unpublished data). The diet consists of a base diet (bran) plus a nutritive supplement that includes a protein source, lipids, $MnS0_4$, and cholesterol (Morales et al., 2011; unpublished data). Additionally, in a previous study, we demonstrated that certain host diet components (e.g., protein and lipids) can positively or negatively impact the virulence and

Received for publication August 1, 2011.

 ¹USDA-ARS, SE Fruit and Nut Tree Research Laboratory, Byron, GA 31008.
²USDA-ARS, National Biological Control Laboratory, Stoneville, MS 38776.
³Southeastern Insectaries, Inc., Perry, GA 31069.

The authors thank Terri Brearley, Leigh Ann Colley, and Wanda Evans for technical assistance and the USDA-SBIR program for funding a portion of this research.

Email: David.Shapiro@ars.usda.gov

This paper was edited by Kris N. Lambert.

reproductive capacity of entomopathogenic nematodes, but we did not determine how the diet ingredients act together. In this study, we build upon our previous findings and investigate further the impact of host diet on *in vivo* production parameters for entomopathogenic nematodes. The objective of this study was to determine if the components of our improved host diet impact entomopathogenic nematode fitness or quality positively, or at least have a neutral impact. Specifically, we investigated whether primary components of the improved T. molitor diet (alone and in combination) would affect the virulence and reproductive capacity of Heterorhabditis indica (Poinar, Karunakar and David) and Steinernema carpocapsae (Weiser). Additionally, an experiment was conducted to demonstrate the superior effects of the improved diet ingredients on T. molitor production (as measured by the insect's fecundity).

MATERIALS AND METHODS

Insects and nematodes: Tenebrio molitor were cultured at 27°C on a wheat bran (coarse grade, Siemer Milling Co., Teutopolis, IL) diet with or without dietary supplements. Insects were introduced to the experimental diets as early instars (3rd-5th). Early instars were obtained from the laboratory colony by separating small larvae using sieves. Larvae that passed through a standard number 25 sieve (600 µm openings) and failed to pass through a standard number 35 sieve (500 µm openings) were selected. T. molitor were cultured in uncovered plastic boxes (16 x 16 x 4.5cm) containing 125 insects and 50 g of diet. Each of the boxes received approximately 6.25 ml water (added by spray bottle) 5 d per week. Insects were then cultured in the diets for approximately 2 months until their weights ranged from 0.08 to 0.12 g.

Prior to experimentation, nematodes *H. indica* (HOM1 strain) or *S. carpocapsae* (All strain) were reared on commercially obtained last instar *Galleria mellonella* (L.) at 25°C according to procedures described in Kaya and Stock (1997). Following harvest, nematodes were stored

at 13°C for less than 2 wk before experimentation. All culture conditions and experiments were conducted at approximately 25°C.

Nutrition regimes and experimental approach: The basic approach for assessing host diet effects on entomopathogenic nematode quality and fitness were adapted from Shapiro-Ilan et al. (2008). Three T. molitor diet experiments were implemented: 1) a comparison of lipid treatments, 2) testing of MnS04 and cholesterol treatments, and 3) a comparison that included a combined nutritional diet. The components of all diet treatments for the three experiments are listed in Table 1. All experiments included a control diet of wheat bran only (Siemer Milling Co., Teutopolis, IL). All other treatments contained 90% bran and 10% nutritional supplement. The base supplement treatment, which was also included in all experiments, consisted of 1.0% protein, i.e., 0.5% egg white powder (P. No. 40586, Bulkfoods.com) and 0.5% soy protein (unflavored/unsweetened, GNC, Pittsburgh, PA) and 9.0% potato (P. No. 12854, Bulkfoods.com). The base supplement ingredients were found previously to increase T. molitor production and were previously shown to have a neutral effect on nematode fitness (Shapiro-Ilan et al., 2008; Morales et al., 2011; unpublished data). All other diet treatments also contained 1.0% protein (0.5% egg white and 0.5% soy powder) as well as other additives and varying amounts of potato to make up remainder of the supplement. In the first experiment, a comparison of lipid amendments, the experimental diets included 0.5% peanut oil (Ventura Foods, LLC, Opelousas, LA) or 0.5% salmon oil (Lenier Health Products, LLC, Carson, CA). In the 2nd experiment, 0.015% MnS04 (P. No. M114, Fisher Sci. Atlanta, GA) and or 0.016% cholesterol (P. No. C3045, Sigma-Aldrich, Saint Louis, MO) were included alone or in combination. The third experiment compared addition of lipids (0.5% peanut oil), or MnS04 and cholesterol, and a combined diet that included all three components (lipids, MnS0₄, and cholesterol). Experiments addressing diet effects on H. indica and S. carpocapsae were

Experiment	Treatment ^a	Peanut oil	Salmon oil	MnS04	Cholesterol	Potato
1) Lipid	Peanut	0.5	_	_	_	8.5
•	Salmon	-	0.5	-	-	8.5
2) Mn-Cholesterol	Ch	_	_	_	0.015	8.985
	Mn	-	-	0.016	-	8.984
	Mn-Ch	-	-	0.016	0.015	8.969
3) Combined nutrition	Lipid	0.5	_	_	_	_
	Mn-Ch	-	-	0.016	0.015	8.969
	Lipid-Mn-Ch	0.5	-	0.016	0.015	8.469

TABLE 1. Percentages of ingredients in Tenebrio molitor diets.

^a All treatments also contained 90% bran, 0.5% egg white powder and 0.5% soy powder. A control was also included in each experiment that consisted of 100% bran. Additionally, in each experiment, a basic supplement treatment was included, which consisted of 90% bran, 0.5% egg white powder, 0.5% soy powder, and 9% potato.

conducted separately. In all experiments we tested the impact of diet treatments on host susceptibility and nematode reproductive capacity.

Host diet effects on host susceptibility: Tenebrio molitor cultured on the different diets described above were tested for susceptibility to H. indica and S. carpocapsae. Ten insects from each diet were placed in each of eight 100 mm petri dishes lined with filter paper. Four of the dishes received 1 ml of water each only as a control. The other four dishes received nematodes in 1 ml of water, i.e., 4,000 IJ of H. indica or 200 IJ of S. carpocapsae, except 500 IJ of S. carpocapsae were used in the first experiment (lipid comparison); the different rates were based on preliminary data indicating higher virulence of S. carpocapsae to T. molitor. Dishes were stored at 25°C and host susceptibility (insect mortality) was recorded 2, 3 and 4 d post-inoculation. The experiments (for H. indica and S. carpocapsae) were each repeated once in time (in two trials).

Host diet effects on nematode reproductive capacity: Host diet effects on nematode reproduction were determined by measuring progeny production in nematode-infected insects from the host susceptibility experiments. Five dead *T. molitor* that showed signs of nematode infection from each replicate in the host susceptibility experiments were placed together on modified White traps (Shapiro-Ilan and Gaugler, 2002). The date of first IJ emergence was noted, and nematodes were collected up to 7 d post-emergence. Harvests from each White trap were pooled (four replicates per treatment) and IJ yield per insect was calculated. The experiments (for *H. indica* and *S. carpocapsae*) were each repeated once in time (in two trials).

Host diet effects on efficacy of nematode progeny: Following the three experiments described above, an additional experiment was conducted to determine the effects of insect host diets (used during in vivo nematode production) on subsequent pest control efficacy. To address this issue, we compared the virulence and reproductive capacity of nematodes produced in T. molitor fed modified and unmodified diets. Virulence trials for nematodes produced on modified diets were focused on laboratory suppression of the diaprepes root weevil, Diaprepes abbreviatus (L.). Laboratory trials in protected environments are well suited to detecting differences in virulence (Shapiro and McCoy, 2000; Shapiro-Ilan et al., 2002b). The virulence evaluation was conducted according to Shapiro and McCoy (2000). Briefly, experimental units consisted of 30 ml plastic cups containing 27 g of sand and one larva (40- to 60-d-old). Approximately 500 H. indica IJ or 1,000 S. carpocapsae IJ were added to each cup in 0.5 ml of water; the final soil moisture was 10%. The cups were incubated at 25°C, and insect mortality was recorded 14 d post-inoculation. Treatments included nematodes produced in the combined nutrition experiment (experiment # 3) as well as a water-only control. Each experiment consisted of four

replicates of 10 cups/treatment, and the experiments were each repeated once in time. Additionally, reproductive capacity in *D. abbreviatus* cadavers was determined in White traps using the procedures described above (four replicates of five cadavers per White trap).

Diet effect on host fecundity: In addition to measuring the tri-trophic impact of T. molitor diets on nematode fitness, we conducted an experiment to demonstrate the potential of the improved diet ingredients to enhance T. molitor production efficiency; specifically, we measured the effects of diet on host fecundity. Adult T. molitor were obtained from groups of larvae developing in plastic square boxes as described above. Groups of approximately 150 4th to 6th instars were fed with one of four diets as described in experiment 3 and one group (control) was fed with bran only. Pupae resulting from each of the boxes were collected sexed and grouped according their food treatment. Seven groups of 3 emerging adult females and 3 emerging adult males per treatment were transferred to plastic boxes (140 x 102 x 37 mm). The boxes were modified by replacing the bottom with a nylon screen standard No. 20 with 850 µm openings. Hatching T. molitor first instars fell through the screen openings to a second unmodified box of the same dimensions as described by Morales-Ramos et al. (2011). Each group of adults was provided with 3g of wheat bran and 1g of the corresponding dry diet treatment. Control groups were provided with 4g of wheat bran only. Each group was also provided with 500 µl of water twice a week.

Adult groups were kept in an environmental chamber at the same conditions described above. First instars recovered from the bottom box of each group were

TABLE 2. Analysis of variance results from experiments investigating *Tenebrio molitor* diet effects on host susceptibility to *Heterorhabditis indica* and *Steinernema carpocapsae*.

Experiment ^a	Nematode	DPI^b	F	df	P
1	H. indica	2	113.10	7, 55	0.0001
1	H. indica	3	197.58	7, 55	0.0001
1	H. indica	4	323.12	7, 55	0.0001
1	S. carpocapsae	2	156.53	7, 55	0.0001
1	S. carpocapsae	3	312.70	7, 55	0.0001
1	S. carpocapsae	4	1117.78	7, 55	0.0001
2	H. indica	2	40.75	7, 55	0.0001
2	H. indica	3	67.45	7,54	0.0001
2	H. indica	4	175.66	7, 53	0.0001
2	S. carpocapsae	2	176.35	7, 55	0.0001
2	S. carpocapsae	3	66.24	7, 55	0.0001
2	S. carpocapsae	4	71.57	7, 55	0.0001
3	H. indica	2	121.60	9, 69	0.0001
3	H. indica	3	358.0	9,69	0.0001
3	H. indica	4	72.75	9,69	0.0001
3	S. carpocapsae	2	91.91	9,69	0.0001
3	S. carpocapsae	3	93.26	9,69	0.0001
3	S. carpocapsae	4	114.91	9,69	0.0001

^a See text for details describing experiments.

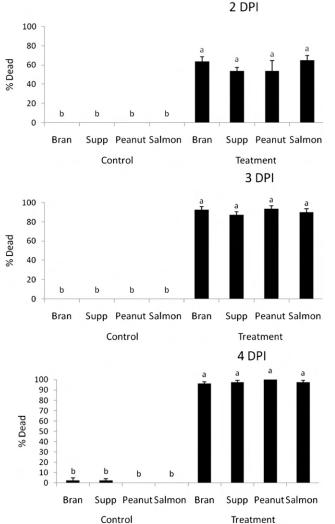
^b DPI = d post-inoculation.

counted daily for a 60 d period. The total number of progeny produced per group was obtained by adding the total number of first instars recovered and the progeny produced per female was calculated by dividing total progeny by the number of females (3 per group).

Data analysis: Treatment effects in all experiments were detected through analysis of variance (ANOVA); if the *F* value was significant ($P \le 0.05$), then treatment differences were further elucidated through the Student-Newman-Keuls' test. Data from experiments repeated in time were combined, and variation among trials was accounted for as a block effect (PROC GLM, SAS Institute, Cary, NC). Percentage data (mortality) were arcsine transformed, and numerical data (nematode yield) were square-root transformed prior to analysis (Southwood, 1978; Steel and Torrie, 1980). All means and standard errors presented represent untransformed data.

RESULTS

Host diet effects on host susceptibility and nematode reproductive capacity: In all three experiments measuring host diet effects on host susceptibility, *T. molitor* mortality in dishes treated with nematodes was higher than *T. molitor* in control dishes that did not receive nematodes (Table 2; Figs. 1–6). In experiment 1, lipids had



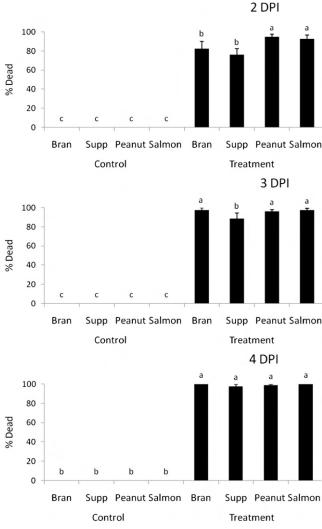
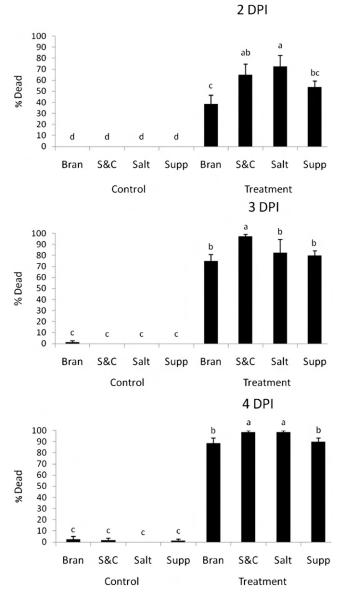


FIG. 1. Susceptibility of *Tenebrio molitor* to *Heterorhabditis indica*, 2 - 4 d post-inoculation (DPI). *T. molitor* were fed diets containing different lipid-based supplements (peanut oil or salmon oil). All lipid treatments also contained bran, egg white powder, soy powder, and dried potato. A base supplement treatment (Supp) did not contain lipids but otherwise contained the same ingredients as the lipid treatments. A bran only diet was also included. Bars above the treatment side of the axis represent percentage (mean \pm SE) *T. molitor* mortality following exposure to nematodes; bars above the control side represent *T. molitor* mortality without nematode exposure. Different letters above bars indicate statistically significant differences (SNK test, $\sim = 0.05$).

FIG. 2. Susceptibility of *Tenebrio molitor* to *Steinernema carpocapsae*, 2 - 4 d post-inoculation (DPI). *T. molitor* were fed diets containing different lipid-based supplements (peanut oil or salmon oil). All lipid treatments also contained bran, egg white powder, soy powder, and dried potato. A base supplement treatment (Supp) did not contain lipids but otherwise contained the same ingredients as the lipid treatments. A bran only diet was also included. Bars above the treatment side of the axis represent percentage (mean \pm SE) *T. molitor* mortality following exposure to nematodes; bars above the control side represent *T. molitor* mortality without nematode exposure. Different letters above bars indicate statistically significant differences (SNK test, ~ = 0.05).



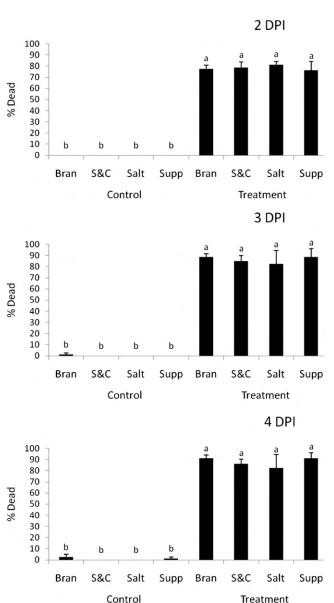


FIG. 3. Susceptibility of *Tenebrio molitor* to *Heterorhabditis indica*, 2 - 4 d post-inoculation (DPI). *T. molitor* were fed diets containing a salt (MnS0₄) or the salt combined with cholesterol (S&C). These treatments also contained bran, egg white powder, soy powder, and dried potato. A base supplement treatment (Supp) did not contain salt or cholesterol but otherwise contained the same ingredients. A bran only diet was also included. Bars above the treatment side of the axis represent percentage (mean \pm SE) *T. molitor* mortality following exposure to nematodes; bars above the control side represent *T. molitor* mortality without nematode exposure. Different letters above bars indicate statistically significant differences (SNK test, ~ = 0.05).

FIG. 4. Susceptibility of *Tenebrio molitor* to *Steinernema carpocapsae*, 2 - 4 d post-inoculation (DPI). *T. molitor* were fed diets containing a salt (MnS0₄) or the salt combined with cholesterol (S&C). These treatments also contained bran, egg white powder, soy powder, and dried potato. A base supplement treatment (Supp) did not contain salt or cholesterol but otherwise contained the same ingredients. A bran only diet was also included. Bars above the treatment side of the axis represent percentage (mean ± SE) *T. molitor* mortality following exposure to nematodes; bars above the control side represent *T. molitor* mortality without nematode exposure. Different letters above bars indicate statistically significant differences (SNK test, ~ = 0.05).

no effect on the susceptibility of *T. molitor* to *H. indica* (Fig. 1). In contrast, both lipid-based diets (peanut oil and salmon oil) resulted in higher *T. molitor* susceptibility to *S. carpocapsae* at 2 d post-inoculation relative to bran only or the base supplement without lipids added, and at 3 d post-inoculation the lipid treatments caused higher susceptibility relative to the base supplement, whereas no differences were detected at 4 d post-inoculation (Fig. 2).

In experiment 2, the *T. molitor* diet containing $MnS0_4$, or $MnS0_4$ combined with cholesterol, caused increased host susceptibility in *H. indica* (Fig. 3). Specifically, $MnS0_4$ (without cholesterol) resulted in increased host susceptibility to *H. indica* relative to bran only and the base supplement at 2 and 4 d post-inoculation. $MnS0_4$ combined with cholesterol resulted in increased host susceptibility compared with the bran control on all three evaluation dates, and compared

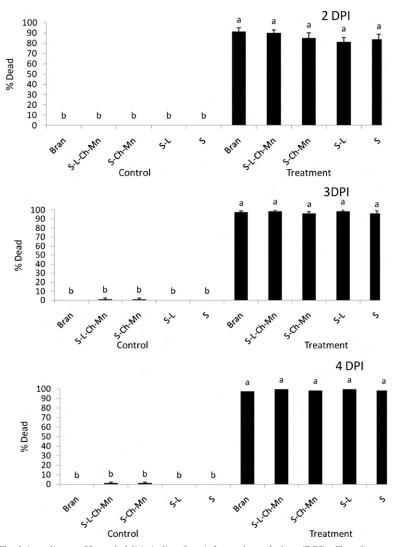


FIG. 5. Susceptibility of *Tenebrio molitor* to *Heterorhabditis indica*, 2 - 4 d post-inoculation (DPI). *T. molitor* were fed varying diets. A basic supplement (S) consisted of bran, egg white powder, soy powder, and potato. Other diet treatments included the basic supplement plus lipids (S-L), cholesterol and MnS0₄ (S-Ch-Mn), and a combined diet with all ingredients (S-L-Ch-Mn). A bran only diet was also included. Bars above the treatment side of the axis represent percentage (mean \pm SE) *T. molitor* mortality following exposure to nematodes; bars above the control side represent *T. molitor* mortality without nematode exposure. Different letters above bars indicate statistically significant differences (SNK test, $\sim = 0.05$).

with the base supplement 3 and 4 d post-inoculation (Fig. 3). Conversely, no differences in host susceptibility to *S. carpocapsae* were detected among diet treatments in experiment 2 (Fig. 4).

In experiment 3, comparing the effects of a combined nutritional diet, no effects on susceptibility of *T. molitor* to *H. indica* were detected (Fig. 5). For *S. carpocapsae*, the combined diet including a lipid source, $MnSO_4$ and cholesterol (added to the base supplement) resulted in increased host susceptibility at 2 d post-inoculation; no other differences in host susceptibility were detected among treatments (Fig. 6).

In all three experiments measuring reproductive capacity in *T. molitor*, no effects of host diet were detected for *H. indica* or *S. carpocapsae* (P > 0.05). Thus, rather than report the mean IJ yields per insect for all treatments, we report the range (low to high ± SEM) for each experiment as follows: In experiment 1, the IJ yield per insect for *H. indica* ranged from $159,321 \pm$ 46,313 in the bran only control to $213,063 \pm 58,821$ in the base supplement treatment, and for S. carpocapsae the yield ranged from $15,740 \pm 2,269$ in the base supplement to $26,906 \pm 4,388$ in the bran only control. In experiment 2, the H. indica yield ranged from $90,274 \pm$ 9,325 in the bran control to $109,125 \pm 6,891$ in the base supplement, and the S. carpocapsae yield ranged from $12,375 \pm 1,701$ in the base supplement to $19,500 \pm 1,585$ in the MnSO₄ treatment. In experiment 3, the H. indica yield ranged from $73,000 \pm 2,764$ in the base supplement to $90,775 \pm 8,026$ in the MnS0₄/cholesterol treatment (without lipids), and the S. carpocapsae yield ranged from $15,513 \pm 3,004$ in the MnS0₄/cholesterol/lipid treatment to $25,971 \pm 2,125$ in the MnSO₄/cholesterol treatment (without lipids).

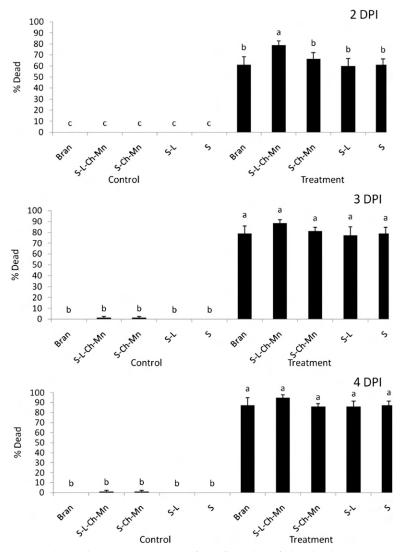


FIG. 6. Susceptibility of *Tenebrio molitor* to *Steinernema carpocapsae*, 2 - 4 d post-inoculation (DPI). *T. molitor* were fed varying diets. A basic supplement (S) consisted of bran, egg white powder, soy powder, and potato. Other diet treatments included the basic supplement plus lipids (S-L), cholesterol and MnS0₄ (S-Ch-Mn), and a combined diet with all ingredients (S-L-Ch-Mn). A bran only diet was also included. Bars above the treatment side of the axis represent percentage (mean ± SE) *T. molitor* mortality following exposure to nematodes; bars above the control side represent *T. molitor* mortality without nematode exposure. Different letters above bars indicate statistically significant differences (SNK test, ~ = 0.05).

Host diet effects on efficacy of nematode progeny: In the experiments involving IJ that emerged from T. molitor fed different diet treatments, mortality of D. abbreviatus at 14 d post-inoculation was reduced in all nematode treatments relative to the no-nematode controls except in the H. indica experiment, the lipid treatment (that lacked MnSO4 and cholesterol) did not cause significant suppression (F = 5.65; df = 5, 29; P = 0.0009for *H. indica*, and F = 14.29; df = 5, 29; P < 0.0001for S. carpocapsae) (Fig. 7). There were no differences among the nematode treatments (Fig. 7). Additionally, the reproductive capacities of both nematode species did not differ among treatments (F = 1.53; df = 4, 15; P = 0.2437 for *H. indica* and F = 0.13; df = 5, 15; *P*=0.9693 for *S. carpocapsae*). The *H. indica* yield ranged from $39,915 \pm 22,305$ in the lipid treatment (lacking

MnS0₄ and cholesterol) to $84,877.5 \pm 12,358$ in the MnS0₄/cholesterol treatment (without lipids), and the *S. carpocapsae* yield ranged from $6,383 \pm 1,177$ in the MnS0₄/cholesterol/lipid treatment to $7,579 \pm 1,276$ in the lipid treatment (lacking MnS0₄ and cholesterol).

Diet effect on host fecundity: Progeny production during a 60 d period was significantly lower in the control group (bran only) than in all the amended diet treatments (F = 7.65; df = 4, 34; P = 0.0002). However, no significant differences were observed in progeny production among the amended diet treatments (Fig. 8). The progeny produced per female was 219.43 ± 27.94 in the control, 349.52 ± 26.51 in the protein only diet, 393.33 ± 33.27 in the lipid diet, 381.76 ± 28.05 in the Mn + cholesterol diet, and 412.57 ± 22.82 in the complete diet (lipid + Mn + Cholesterol).

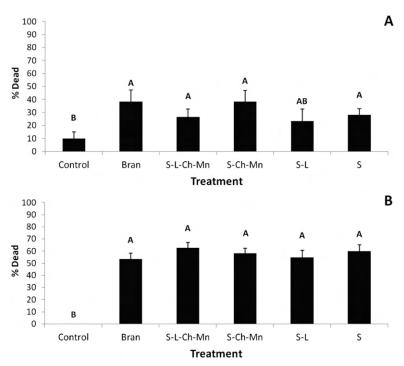
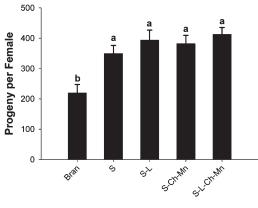


FIG. 7. Efficacy of *Heterorhabditis indica* (A) and *Steinernema carpocapsae* (B) in suppressing *Diaprepes abbreviatus*. Nematodes were applied to *D. abbreviatus* in all treatments except the control (which received water only). Nematodes were derived from *T. molitor* that were fed different diets. A basic supplement diet (S) consisted of bran, egg white powder, soy powder, and potato. Other diet treatments included the basic supplement plus lipids (S-L), cholesterol and MnS0₄ (S-Ch-Mn), and a combined diet with all ingredients (S-L-Ch-Mn). A bran only diet was also included. Bars represent percentage (mean \pm SE) *D. abbreviatus* mortality 14 days post-inoculation. Different letters above bars indicate statistically significant differences (SNK test, $\sim = 0.05$).

DISCUSSION

Prior studies have reported that tri-trophic effects, e.g., from host plant chemicals, can have a detrimental impact on entomopathogenic nematodes (Barbercheck et al., 1995; Barbercheck and Wang, 1996; Kunkel et al., 2004). In this paper we demonstrated that tritrophic effects can also have a positive impact on entomopathogenic nematodes, and that these effects can be leveraged to design improved media for in vivo production. Specifically, our data indicated that a combined nutritional diet that was developed for improved T. molitor production increases host susceptibility to S. carpocapsae and has a neutral effect on *H. indica*. Although the diet is especially advantageous for S. carpocapsae production (due to increased host susceptibility) it is still beneficial for H. indica production because the diet increases T. molitor production and therefore improves efficiency (and lowers costs) for the entire process. Thus, improved nutrition is now part of a holistic in vivo production process we have developed for entomopathogenic nematodes; the process also includes automated separation of insects from media (Morales et al., 2009), as well as automated inoculation (Shapiro-Ilan et al., 2009) and harvest (unpublished data).

The nature of each diet amendment and its quantity can impact nematode fitness. As expected, certain components tend to have a positive influence, e.g., it was not surprising that Mn based diet components had some positive effects on host susceptibility given that these ions have been shown previously to increase infectivity when exposed directly to the nematodes



Treatment

FIG. 8. Progeny produced by *Tenebrio molitor* feeding on different diets. Progeny from newly emerged females was quantified for a period of 60 d. A basic supplement diet (S) consisted of bran, egg white powder, soy powder, and potato. Other diet treatments included the basic supplement plus lipids (S-L), cholesterol and MnS0₄ (S-Ch-Mn), and a combined diet with all ingredients (S-L-Ch-Mn). A bran only diet was also included. Bars represent mean progeny produced per female and brackets represent standard error of the mean (mean \pm SEM). Different letters above bars indicate statistically significant differences (SNK test, ~ = 0.05).

(Jaworska et al., 1997, 1999; Brown et al., 2006). Additionally, based on prior studies (Yang et al., 1997; Yoo et al., 2000; Shapiro-Ilan et al., 2008) we expect lipids to be important for nematode fitness, and this was confirmed for S. carpocapsae in the present study. Previously, lipid amendments in a T. molitor diet also affected H. indica positively, but that outcome was not supported in this study; the discrepancy is likely due to the lower amounts of lipids used in the present study (the amount of lipid was reduced in the newly improved T. molitor diet for the sake of optimizing insect growth). Furthermore, along the lines of optimizing quantity of amendments, higher levels of protein in T. molitor diets (e.g., 2%) were observed to be detrimental to entomopathogenic nematodes (Shapiro-Ilan et al., 2008), whereas the intermediate levels tested in this study were not harmful.

Our study also indicates that interactions among diet components can be important. For example, the combined nutritional diet was beneficial for *S. carpocapsae* compared with cholesterol-Mn or lipid amendments applied singly. Additionally, progeny virulence in *H. indica* was negatively affected by the lipid component plus base supplement, but this effect was neutralized when cholesterol-Mn was also added. Conceivably, additional combinations of diet components can be utilized to further improve host diets for entomopathogenic nematodes.

In addition to providing benefits for in vivo production, our results have broad implications for other aspects of entomopathogenic nematology. For example, host diet impacts on host susceptibility are relevant to studies on entomopathogenic nematode virulence in the laboratory and field because the results may be affected differentially by tri-trophic effects. Moreover, host diet effects may be important for maintaining beneficial traits during repeated culture for laboratory or commercial purposes; although beneficial trait deterioration in entomopathogenic nematodes has been reported to be genetically based (Bai et al., 2005; Adhikari et al., 2009; Chaston et al., 2011), nutritional factors may still contribute to cumulative defects and trait loss (Hopper et al., 1993). Furthermore, host diet effects may impact entomopathogenic nematode ecology, i.e., as fitness is impacted by differential nutrition, the nematode's role in community dynamics will be affected. Additional studies are needed to assess the role of host diet and other nutritional factors on entomopathogenic nematode fitness in nature and artificial settings.

LITERATURE CITED

Abu Hatab, M., and Gaugler, R. 2001. Diet composition and lipids of in vitro-produced *Heterorhabditis bacteriophora*. Biological Control 20:1–7.

Adhikari, B. N., Chin-Yo, L., Xiaodong, B., Ciche, T. A., Grewal, P. S., Dillman, A. R., Chaston, J. M., Shapiro-Ilan, D. I., Bilgrami, A. L., Gaugler, R., Sternberg, P. W., and Adams, B. J. 2009. Transcriptional profiling of trait deterioration in the insect pathogenic nematode *Heterorhabditis bacteriophora*. BMC Genomics 10:609.

Bai, C., Shapiro-Ilan, D. I., Gaugler, R., and Hopper, K. R. 2005. Stabilization of beneficial traits in *Heterorhabditis bacteriophora* through creation of inbred lines. Biological Control 32:220–227.

Barbercheck, M. E., and Wang, J. 1996. Effect of cucurbitacin D on in vitro growth of *Xenorhabdus* and *Photorhabdus* spp., symbiotic bacteria of entomopathogenic nematodes. Journal of Invertebrate Pathology 68:141–145.

Barbercheck, M. E., Wang, J., and Hirsh, I. S. 1995. Host plant effects on entomopathogenic nematodes. Journal of Invertebrate Pathology 66:169–177.

Brown, I. M., Shapiro-Ilan, D. I., and Gaugler, R. 2006. Entomopathogenic nematode infectivity enhancement using physical and chemical stressors. Biological Control 39:147–153.

Chaston, J. M., Dillman, A. R., Shapiro-Ilan, D. I., Bilgrami, A. L., Gaugler, R., Hopper, K. R., and Adams, B. J. 2011. Outcrossing and crossbreeding recovers deteriorated traits in laboratory cultured *Steinernema carpocapsae* nematodes. International Journal of Parasitology 41:801–809.

Dowds, B. C. A., and Peters, A. 2002. Virulence mechanisms. Pp. 79– 98 *in* R. Gaugler, ed. Entomopathogenic Nematology. New York: CABI.

Ehlers, R.-U., and Shapiro-Ilan, D. I. 2005. Mass production. Pp. 65– 78 *in* P. S. Grewal, R.-U. Ehlers, and D. I. Shapiro-Ilan, eds. Nematodes as Biocontrol Agents. Wallingford, UK: CABI Publishing.

Gil, G., Choo, H., and Gaugler, R. 2002. Enhancement of entomopathogenic nematode production in in vitro liquid culture of *Heterorhabditis bacteriophora* by fed-batch culture with glucose supplementation. Applied Microbiology and Biotechnology 58: 751–755.

Grewal, P. S., Ehlers, R.-U., and Shapiro-Ilan, D. I. 2005. Nematodes as Biocontrol Agents. Wallingford, UK: CABI Publishing.

Han, R., Cao, L., and Liu, X. 1992. Relationship between medium composition, inoculum size, temperature and culture time in the yields of *Steinernema* and *Heterorhabditis* nematodes. Fundamental and Applied Nematology 15:223–229.

Hopper, K. R., Roush, R. T., and Powell, W. 1993. Management of genetics of biological-control introductions. Annual Review of Entomology 38:27–51.

Jaworska, M., Gorcyzca, A., Sepiol, A., Szeliga, E., and Tomasik, P. 1997. Metal-metal interactions in biological systems. Part V. *Steinernema carpocapsae* (Steinernematidae) and *Heterorhabditis bacteriophora* (Heterorhabditidae) entomopathogenic nematodes. Water, Air, and Soil Pollution 93:213–223.

Jaworska, M., Ropek, D., and Tomasik, P. 1999. Chemical stimulation of productivity and pathogenicity of entomopathogenic nematodes. J. Invertebr. Pathology 73:228–230.

Kaya, H. K., and Gaugler, R. 1993. Entomopathogenic nematodes. Annual Review of Entomology 38:181–206.

Kaya, H. K., and Stock, S. P. 1997. Techniques in insect nematology. Pp. 281–324 *in* L. A. Lacey, ed. Manual of Techniques in Insect Pathology. San Diego, CA: Academic Press.

Kunkel, B. A., Grewal, P. S., and Quigley, M. F. 2004. A mechanism of acquired resistance against an entomopathogenic nematode by *Agrotis ipsilon* feeding on perennial ryegrass harboring a fungal endophyte. Biological Control 29:100–108.

Morales-Ramos, J. A., Rojas, M. G., Shapiro-Ilan, D. I., and Tedders, W. L. 2009. Automated Insect Separation System. US Patent 8,025,027 B1.

Morales-Ramos, J. A., Rojas, M. G., Shapiro-Ilan, D. I., and Tedders, W. L. 2011. Nutrient regulation in *Tenebrio molitor* (Coleoptera: Tenebrionidae): SELF-selection of two diet components by larvae and impact on fitness. Environmental Entomology. In Press.

Poinar, G. O., Jr. 1990. Biology and taxonomy of Steinernematidae and Heterorhabditidae. Pp. 23–62 *in* R. Gaugler and H. K. Kaya, eds.

Entomopathogenic Nematodes in Biological Control. Boca Raton, FL: CRC Press.

Shapiro, D. I., and McCoy, C. W. 2000. Virulence of entomopathogenic nematodes to *Diaprepes abbreviatus* (Coleoptera: Curculionidae) in the laboratory. Journal of Economic Entomology 93:1090–1095.

Shapiro-Ilan, D. I., and Gaugler, R. 2002. Production technology for entomopathogenic nematodes and their bacterial symbionts. Journal of Industrial Microbiology and Biotechnology 28:137–146.

Shapiro-Ilan, D. I., Gaugler, R., Tedders, W. L., Brown, I., and Lewis, E. E. 2002a. Optimization of inoculation for *in vivo* production of entomopathogenic nematodes. Journal of Nematology 34:343–350.

Shapiro-Ilan, D. I., Gouge, D. H., and Koppenhöfer, A. M. 2002b. Factors affecting commercial success: Case studies in cotton, turf and citrus. Pp. 333–356 *in* R. Gaugler, ed. Entomopathogenic Nematology. New York: CABI.

Shapiro-Ilan, D. I., Guadalupe Rojas, M., Morales-Ramos, J. A., Lewis, E. E., and Tedders, W. L. 2008. Effects of host nutrition on virulence and fitness of entomopathogenic nematodes: lipid and protein based supplements in *Tenebrio molitor* diets. Journal of Nematology 40:13–19.

Shapiro-Ilan, D. I., Tedders, W. L., Morales-Ramos, J. A., and Rojas, M. G. 2009. Insect Inoculation System and Method. Patent disclosure, Docket No. 0107.04. Submitted to the US patent and trademark office on 12/11/2009. Application No. 12636245.

Southwood, T. R. E. 1978. Ecological Methods. London: Chapman and Hall.

Steel, R. G. D., and Torrie, J. H. 1980. Principles and Procedures of Statistics. New York: McGraw-Hill Book Company.

Yang, H., Jian, H., Zhang, S., and Zhang, G. 1997. Quality of the entomopathogenic nematode *Steinernema carpocapsae* produced on different media. Biological Control 10:193–198.

Yoo, S. K., Brown, I., and Gaugler, R. 2000. Liquid media development for *Heterorhabditis bacteriophora*: Lipid source and concentration. Applied Microbiology and Biotechnology 54:759– 763.